PREMIER FOLDING DOORS




Redefine Your Living *Experience!*



A LEADING EDGE PATENTED EUROPEAN TECHNOLOGY MADE IN SOUTHERN CALIFORNIA!

PREMIER FOLDING DOORS UNIQUE FEATURES!



SINGLE TRACK!

System runs on a single semi- flush Aluminum track. Flush bottom track Optional.

NO ROLLERS!

Edge To Edge Panels Glide on Self Lubricating Teflon.

BOTTOM WEIGHTED!

The Weight of the panels is carried on the Bottom Track adding functionality and security. No reinforcement of the header is required.



MOST EFFICIENT!

Exclusive Side-lock System Compresses Panels For Maximum Weather Efficiency and The Security of a Solid Wall.

*Handle Comes Standard in Black or White."

MOST VERSATILE!

- Unlimited number of panels up to 10 feet high.
- No hinges to connect panels allowing each panel to move freely.
- Slide panels toward Main Door and pivot open at a 90 degrees angle.
- Choose to open panels outswing or inswing.
- Open one or open all.






MOST ELEGANT!

- Seamless beautiful lines-No unsightly hardware.
- Complements Any Architectural design.

CUSTOMIZE!

POWDER COATED ALUMINUM SYSTEMS CHOOSE FROM 100 RAL COLORS





FRAMELESS FOLDING DOORS

Back to back solid brass contemporary style knobs.

-Oil Rubbed Bronze -Brushed Satin Chrome



Back to Back Contemporary Handles.

-Black -Brushed Nickel


FRAMELESS FLYING DOOR LOCK

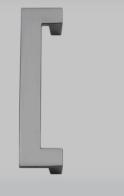
Glass Mounted Latch With Lock And Thumb-Turn.





Brushed Stainless





OPENINGS Main Door can be at either side or both sides. Swing panels open inward or outward.

HOW IT WORKS

- 1. The first panel is fixed and can be at either side of the opening or both.
- 2. The second and subsequent panels slide up to the first panel and click into place.

3. Each panel then swings open and stacks parallel to the previous panel, providing you with the full use of the opening.





FRAMELESS FOLDING DOORS

Premier Frameless Folding Doors innovative technology provides optimum water resistance and helps keep wind, noise, dirt and the elements out without sacrificing the view.

Most Weather Tight!

- Exclusive Side-lock System[™] compresses panels together.
- The panels glide on "Self Lubricating Teflon" for Maximum Seal.
- UV rated, Translucent Polycarbonate Weather Seals on each panel for added water tightness.
- 3/8" clear tempered, edged and polished glass comes standard. (Other glass options available)
- Air Infiltration 0.16 cfm/ft2.
- Water Penetration 0.00 psf (limited water rating when tested to ASTME 331).

"2014 CA Title 24 compliant"



Ultra-Slim Framed Folding Doors

Premier Dual Glazed Framed Folding Doors offer the most innovative fully retractable slide and pivot doors. Premier Ultra-Slim, sleek frame design, with no visible hardware, helps you expand your space and invite the outside in with minimum obstruction.

Highest Glass To Trame Ratio!

- Less than 2 ¹/₂" Sight Line.
- Exclusive Side-lock System[™] compresses panels together.
- Panels glide on self-lubricating Teflon for a perfect seal.
- Thermally Broken Aluminum.
- 1" overall, Tempered, Low E, Dual Glazed Glass. (Other glass options available.)
- Air Infiltration 0.12 cfm/ft2.
- Water Penetration 0.00 psf (limited water rating when tested to ASTM E 331).
- Structural Integrity DP 50 (tested up to 173 MPH).






COMMERCIAL





RESIDENTIAL





PREFERRED DEALERS